Freeman Public Schools Student Responsibilities Standard Response Protocol

Freeman Public Schools Lockdown Drill Thursday, August 29th 1:20 PM



Today, we will go through our Standard Response Protocol for emergency situations and get you prepared for Thursday's drill.


4 ACTIONS

Lockout Lockdown Evacuate Shelter



LOCKOUT!

Secure the Perimeter





LOCKDOWN!


Locks, Lights, Out of Sight.





EVACUATE

To a Location





SHELTER!

For a Hazard Using a Safety Strategy







LOCKDOWN! Locks, Lights, Out of Sight.









STUDENTS

Do not open the door for anyone



Difference between lockout & lockdown





What if you're outside?





What if there's no teacher?





What if you're in the hallway?






Are we ready for tomorrow's Lockdown Drill?

- ☐ Are we following ALL instructions from your teacher?
- ☐ Are we sitting down?
- ☐ Are we completely silent?
- ☐ Are we refraining from making any noises (tapping, knocking, laughing, etc)?
- ☐ Is your phone put away?



Thursday After the Drill



How would your class (and yourself) score during the execution of a lockdown drill? 1 - VISIBLE/MOVING AROUND, **CONVERSING LOUDLY** 2 – NOT VISIBLE BUT TALKING/NOISES HEARD 3 – SEATED, NO TALKING BUT **NOISE IS HEARD** 4-NOT VISIBLE, NO MOVEMENT, NO SOUND AT ALL



Thank you for your help to make this drill a success! The next drill will be unannounced and will occur sometime soon.

